





FROM CAR PARK





Looking for The Square's Lift and go to level 1.

The lift can be accessed via P1 & P2 basement parking.


FROM LEVEL G, THE SQUARE



Access
The Square's Lift and go to level 1.


The lift is in front of the concourse area, next to STARBUCKS.


REACH LEVEL 1 > GO STRAIGHT ON > TURN RIGHT



- Chillax is on your left side.
- Go straight on and turn right.

GO STRAIGHT ON > WALK THROUGH THE RAMP







Go straight on

Walk through the ramp

TURN LEFT > TAKE THE LIFT





Turn left and enter the lift area. It's the opposite of MeTime Cafe.

Take this lift and access level 2.

ACCESS LEVEL 2 > TURN RIGHT





Access Level 2

Turn right when reach

HERE'S THE STUDIO

